Per- and polyfluorinated alkyl compound (PFAS) analysis in cosmetics using high resolution accurate mass spectrometry SCIEX/

<u>Craig M. Butt¹</u>, Mikyanny Reyes¹, Holly Lee¹, Keegan J. Harris² and Amy A. Rand²

¹ SCIEX, USA ² Carleton University, Canada

Introduction

This poster describes a non-targeted method to improve the characterization of PFAS in cosmetic products to increase our knowledge of cosmetics as potential PFAS exposure sources. The enhanced MS/MS spectral sensitivity of the ZenoTOF 7600 system improves compound confirmation through better library matching and identification using diagnostic fragment ions.

Targeted analytical methods typically monitor ~20-30 PFAS compounds which represent a small fraction of the estimated 5000 PFAS used in commercial products. Further, targeted methods are limited by the availability of analytical standards. Non-targeted methods, using MS/MS fragmentation patterns from accurate mass spectrometry, can be used to confirm the identity of suspected PFAS.

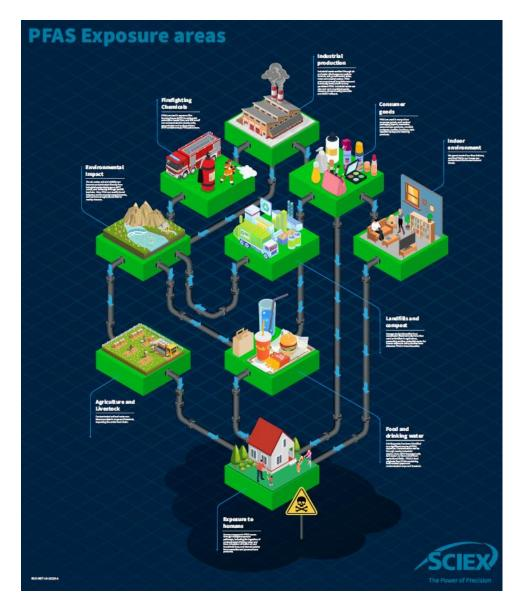


Figure 1. The entire PFAS life cycle can influence human exposure, including personal care products such as cosmetics.



SCIEX ZenoTOF 7600 system

Methods

- A diverse range of cosmetic products was purchased including foundations, concealers, and creams. All products contained some PFAS compounds.
- Samples were extracted by sonication in basic methanol. The samples were then cleaned with ENVI-Carb SPE cartridges and the extracts were concentrated under N_2 gas.
- Chromatography was performed using an ExionLC AD system modified to replace fluoropolymer tubing with PEEK. The delay and analytical columns used were the Phenomenex Luna Omega PS C18 column. Mobile phases were water and methanol, both modified with 10mM ammonium acetate. A 12 min gradient was used with a 10 μ L injection volume.
- Samples were analyzed on the ZenoTOF 7600 system using negative mode electrospray ionization. Data were collected using datadependent acquisition (DDA) with Zeno trap pulsing turned on and MS/MS triggered for the top 30 precursor ions using collision-induced dissociation (CID).

Peak Details 788.975

- No MS/MS library spectrum available
- Experimental MS/MS showed diagnostic loss of 4:2 and 6:2 side-chains, and subsequent loss of [HF]⁻

MS/MS library matching to confirm **PFAS** detection in cosmetics

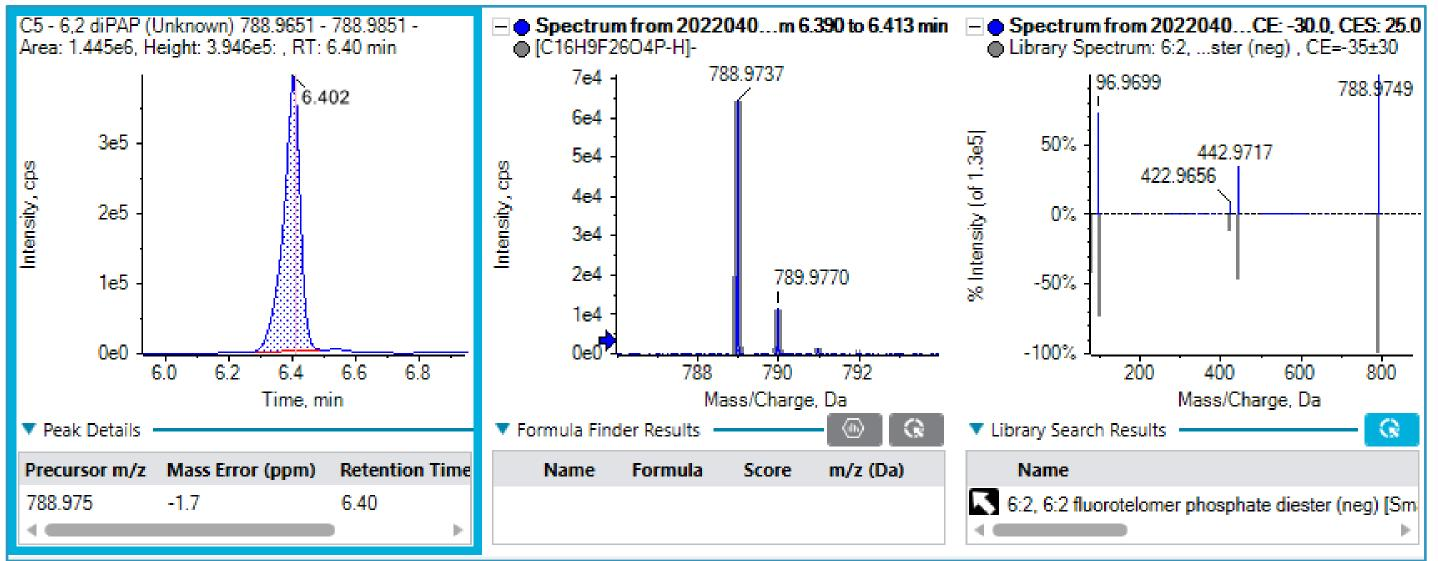


Figure 2. Detection of 6:2 diPAPs in a cosmetic sample. Compound confirmation achieved through excellent precursor mass error (left panel), good isotope pattern match (middle panel) and MS/MS spectrum match to SCIEX Fluorochemical High Resolution MS/MS library.

Compound confirmation using diagnostic MS/MS fragments

 4:2/6:2 diPAP detected with good precursor mass error

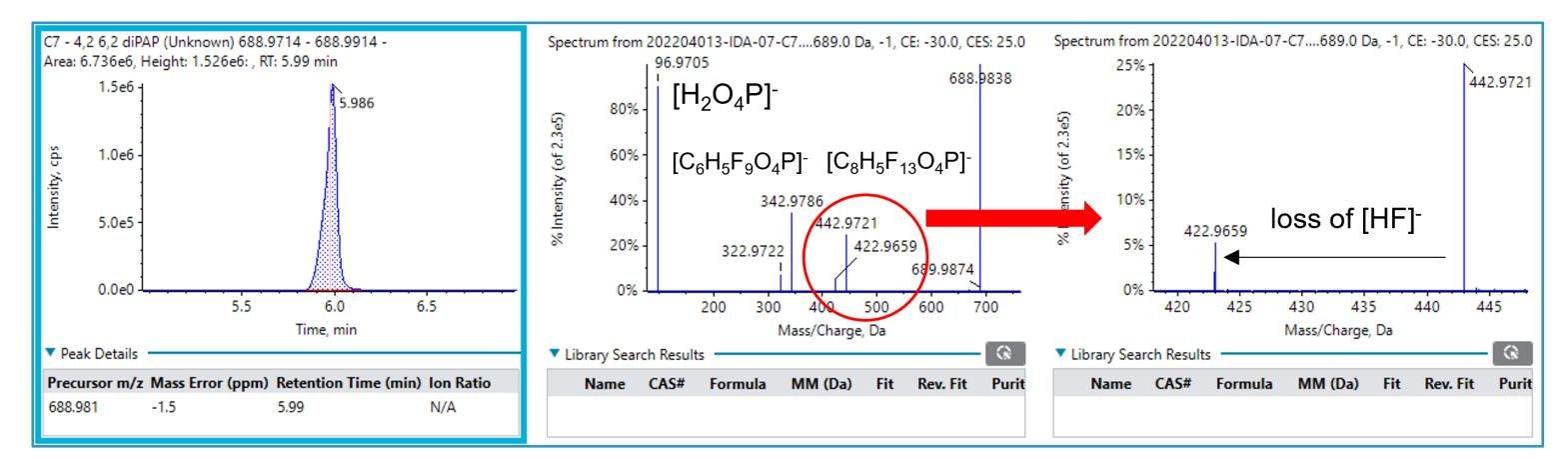
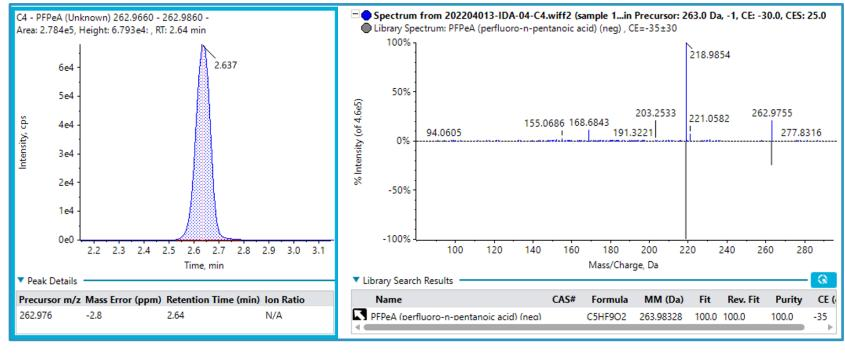


Figure 3. Detection of 4:2/6:2 diPAPs in a cosmetic sample. Compound confirmation shown by excellent precursor mass erro (left panel), and diagnostic fragments based on MS/MS of analogous diPAP compounds (right panels).

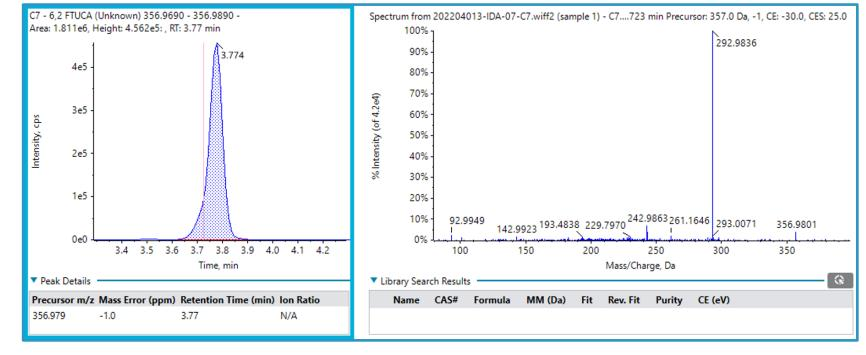


- Suspect screening list built from legacy PFAS and PFAS reported in cosmetics
- Detection criteria: Precursor mass error (<5 ppm), isotope pattern match, MS/MS library match based on "fit" score (>70)
- Confirmed detection of 6:2 diPAPs in most samples

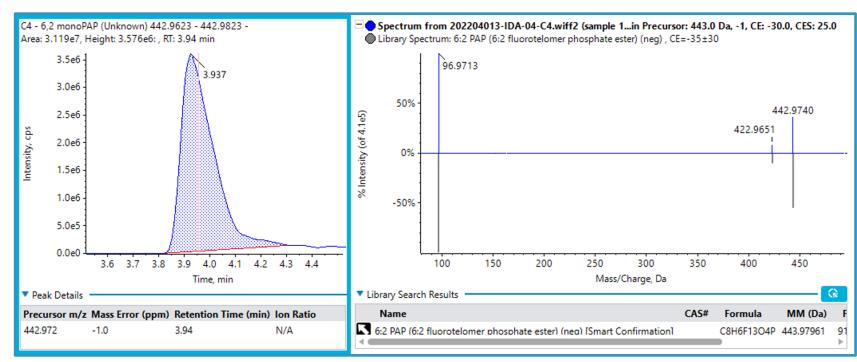
1. Perfluorinated carboxylic acids (PFCAs)



2. Fluorotelomer saturated and unsaturated acids (FTCAs and FTUCAs)



3. Mono-PAPs



TRADEMARKS/LICENSING

The SCIEX clinical diagnostic portfolio is For In Vitro Diagnostic Use. Rx Only. Product(s) not available in all countries. For information on availability, please contact your local sales representative or refer to www.sciex.com/diagnostics. All other products are For Research Use Only. Not for use in Diagnostic Procedures. Trademarks and/or registered trademarks mentioned herein, including associated logos, are the property of AB Sciex Pte. Ltd. or their respective owners in the United States and/or certain other countries (see www.sciex.com/trademarks) The images shown may be for illustration purposes only and may not be an exact representation of the product and/or the technology. © 2022 DH Tech. Dev. Pte. Ltd. MKT-26231-A

Additional PFAS detected

