Drug Discovery and Development



Compliant attribute monitoring for biopharmaceutical product quality attributes employing intact mass analysis

Application of intact mass attribute monitoring workflow in SCIEX OS Software 1.7

Zoe Zhang, Sean McCarthy SCIEX, USA,

Liquid chromatography mass spectrometry (LC-MS) is a widely adopted analytical technique used in biopharmaceutical research, as it enables detection and measurement of a variety of product quality attributes (PQAs). Intact mass and subunit analysis are among of the most common LC-MS assays employed in research and development due to the high degree of information provided and high sample throughput. They have been used for determination of molecular weight, glycoform distribution, other post translational modification (PTM) assessment, and domain specific information.

In recent years, multiple attribute methodology (MAM) has gained popularity in monitoring biologic PQAs of biotherapeutics within late-stage development and manufacturing laboratories.¹ The concept of MAM is to offer a single method capable of monitoring various PQAs simultaneously. This approach may increase efficiency and quality by replacing or supplementing conventional QC tests. Current MAM solutions require the generation of peptides from a protein digest, which increases the potential of inducing PTMs during sample manipulation and is time consuming. With the advantage of limited sample preparation and the potential for real time monitoring, the implementation of MAM for intact mass analysis (including subunit analysis) has attracted high interest in biopharmaceutical industry.

	19600 B	Trees Albert # Con													10.00	18.48			10 10 Mar
		 Lespie Kane 	Vilargie I1	Companyor No. 1			1 10	Anna 1	Time 1		NW 1	See.	No.	Separa-	7 Tambra 7	Texning 5			
				and the second	de se di la c		1.54	6 Mar.					100.00	-	There are line	4.100			
				and the second s					-		_	_							
		CONTRACT A REAL PROPERTY AND A	2.4 minute	0001024	Sutter	0.000	0.74	1.126.0	4.14	100104-01		1.10	1.000.000	0	11100-00.710	14.884			
	1.1	2010/015 Addressed int 1	interest	610-CL4	Guiler		6.54	24164	4.14	148405.51		1.44	2.80.000	- 6-	2210010.20	8.756			
		2010/07 3 Addressed 34 1	Delogent	071027	Quilles	3.chm	9.24	1204	434	142345.27	40101	2.74	220.00	- 62	211011-020	3.708			
		5.35546/37 9-3546/27 5.027 15.027																	* Cylors
		The second strengthing of	3 63	;			,											iriniti Azəinunatılar 1 d	* (2004)
EPERTURN and an International Activity of the Appropriate Control of the Ap		10 10 11 11 11 11 11 11 11 11 11 11 11 1		The part of the	inund in 1, 2	8 dif Internet I		0.001	Totalinan	Iserteri	VIJON	for take	Are 1,440, 11	tor set units.	gill for L.R.	w Millionia - I		-	 Options Automatical and an anti- anti-anti-anti-anti-anti-anti-anti-anti-
we distance with some distance and a some distance and a solution of the solut			30	2 201 (101 1 1 1 1 1 1 1 1 1 1 1 1 1 1 1 1	inund to 1. III atte toto 1. III	R OF Brinners 1		Enviriente	Speinent		10.004	for take	le tait) at		an 1, 200-200	16.830.min		-	Coton C
Volume Tax 20 Volume		antise Term (77)		1 N/4 401,0000	anunuk ter 1 Di attit Jose Sa. P	5.634 min	. NOVELA	Enungi is	Epeinent		10.004 https://201910	for take	ter talifij, at	190.	Ph 1200-000	w8400min (19 10 10 Laboratoria (m. 1 19 10 10 Laboratoria) (m. 1 19 10 10 Laboratoria)	é Inne (1970) (Internet, XV A Balt, Pagis 1,2004	
* Antice See 20 feedback and the set of the	- 10	enter free AT		144	Enumation 1 - 10 and 2000 Day 9	5.634 min	. NOVELA	Enung la	Epeinent	5	11.004	for take	le tait), ci	290.0	100x100		0 0 0 1 Antoine, mail in 1 04 1 0 0 0 1 1 0 (h, Ann 1 0 4 (hr)	é Inne (1970) (Internet, XV A Balt, Pagis 1,2004	
Name Open 1000 Ope	- 60 60 30	ener# 4 Georgie Groot Water ((4 = 1) (4 = 1) (4 = 1)	1.00	Investor 1. (1)	5.634 min	. NOVELA	Drunde la	Topelment	1	VIA04	for take	le Latto a	2963 29624 29623	Dear To Dear To		01011.andreurad (n. 1 14. 14800.1710; Ann 10 4.(an 1.544	é Inne (1970) (Internet, XV A Balt, Pagis 1,2004	
* Same for the set of	- ter 6e- 30	ener# 4 Georgie Groot Water ((4 = 1) (4 = 1) (4 = 1)	100 HILING 100 100 100	Insend In 1 . (I) all I all I all I all I all	5.634 min	. NOVELA	Enunë le	Ipeinen	1	VidA4	for take	ler Laift). «T	2962 28624 296230 296230	Dear To Dear To		01011.andreurad (n. 1 14. 14800.1710; Ann 10 4.(an 1.544	é Inne (1970) (Internet, XV A Balt, Pagis 1,2004	
Name Nam Name Name	- 1 000 000	indian Tana 20) anat 10 Guardian Streeth Wells Recurrent on the largest III, Pa		100 HILIIII 100 100 100 100	inunation 1. (0) attribution (a. 9	5.634 min	. NOVELA	anuna la	Topelment	1		for take		2963 2663 2963 2963 2963 2063 2063	an partie bases bases		H H H L Andrewend In L N 148001710, Ann HJ 4 (an 1 (an 1 (an	é Inne (1970) (Internet, XV A Balt, Pagis 1,2004	hanan ra
	- ter Geo Xec Xec	anian Tere (F) anne F Gaussian Seconde Wetter Assertant on the largest III Par Witholaw []		1.00 1.00 1.00 1.00 1.00 1.00 1.00	inunation 1 - 10	5.634 min	. NOVELA	drune in	Topelment	and the set of the		for take		2963 2864 294530 294530 294530 294530	an partie bases bases		17 01 01 Andrewend (m. 1 17 01 01 Andrewend (m. 1 17 01 01 01 01 01 01 01 01 01 01 01 01 01	d Inter (SPODY (Internet, XY & Tool, Paget 12)004	hanan ra
	= tar doo xxc: W xx = tar	antine Tere (K) chart III (facesian Snooth Watts (facestaned on the legant III) For self Unitise (a) Nati Snooto		100 401.000 100 100 100 100 100 100 100 100 1	enunuk ter 110 attet dese bar t	5.634 min	. NOVELA	dinundi la	Iquinan	to be to be all to be	Vider her (1914)	for take		2963 29630 29630 29630 29630 29640 29640			11 0 0 1 4 440 mm 40 m 1 10 0 0 1 0 10 0 mm 40 m 10 10 mm 10 10 mm 40 mm 10 mm	d Inter (SPODY (Internet, XY & Tool, Paget 12)004	hanne ra
	- to dep XC W W W W	Antion Tran (F) court IT 4 Courses Forcet Waters 4 Resonanced on the length IT for 44 Minister and Minister	0 pains 0 pains 0 m 0 m	44 401000 1247 0240 1247 0240 1247 1247 1247 1247 1247 1247 1247 1247	Branck IV 1 - 50 4011 2011 5a 1	5.634 min	. NOVELA	dound to	. Speinen	di Anna		for take		2963 2863 29630 29630 29630 29630 29630 29630		n 100 100	010011aalinuudiin1 191001100, Awitii 404 354 354 354 354 354 156 156	d and and and any second the region control the region control	hanne ra
	- to depend XC W W W W	Antion Tran (F) court IT 4 Courses Forcet Waters 4 Resonanced on the length IT for 44 Minister and Minister	0 pains 0 pains 0 m 0 m	120 120 120 120 120 120 120 120 120 120	1004/04 W 1 - 10	5.634 min	. NOVELA	linungi te	Equiner:	di Annai		for take	1	2940 2940 2940 2940 2940 2940 2940 2940		1 10 10 10 10 10 10 10 10	010011aalinuudiin1 1910000000 Aasib 40ar 35a 35a 35a 25a 15a 15a	d and and and any second the region control the region control	1466275 1466444 1467444
	 And And	Antier Tene 20) cont II Assumed on the lenget III for Assumed on the lenget III for an hear Senters and IIII a Next Senters Assumed IIII a Next Senters Assumed IIII Assumed IIIII Assumed IIIII Assumed IIIII Assumed IIIII Assumed IIIII Assumed IIIII Assumed IIIIIIII Assumed IIIIIIIII Assumed IIIIIIIIIIIIIIIIIIIIIIIIIIIIIIIIIIII	04 min 0 pains 00 min 00 min	4048188 124 244 244 244 244 244 244 244 244 244	4011 2010 24, 9	5.634 min	. NOVELA		. Espeiner:	of the second state		En Isla 15 Addinumb	- 20 20	2960 2960 2960 2960 2960 2960 2960 2960		1 10 10 10 10 10 10 10 10 10 10 10 10 10	10 P D Landround in 1 P Hill P D Ann 10 P Hill P D Ann 10 Sea Sea 154 154 154 154 154 154 154 154	d SECON Services AND A SECON Services AND A SECON SECOND	1000000 1000000
	= main dep xcc xcc main main main main main main main main	tention Terre (K) constant Terre (K) decession Streemed Wettern of Management (K) with Wettern and Mettern and And and And and and and and and and and a	(34 min 0 pains 00 min 4400 min 1 fa	124 124 124 124 124 124 124 124 124 124	4011 2010 24, 9	R & M and	34 54			of the second state		En tala 15 Addimundo 1988 D	international States States	2945 294530 294530 294530 2946300 2946300 2946300 2946300 2946300 29463000000000000000000000000000000000000		n n n n n n n n n n n n n n n n n n n	1999 Landinovak to 1 101 Hillin TO A Ann Hi Alan 354 154 154 154 154 154 154 154 154 154 1	d SECON Interest Of A International Control International Control	umu Ma

Figure 1. SCIEX OS Software results table. Results table showing extracted ion chromatogram (XIC), TOF-MS raw spectra, reconstructed spectra, percentage calculation and statistics graph in SCIEX OS Software 1.7.



Essential to successful implementation of a thorough and productive intact MAM is a software solution that can manage all aspects of the workflow, including: product quality attribute (PQA) definition, tracking, and quantification in a compliant environment. To date, there has not been a user friendly or streamlined software package capable of data acquisition, intact mass reconstruction and intact mass MAM analysis for compliant environments. With the launch of SCIEX OS Software 1.7 from SCIEX, an integrated software solution from data acquisition, data analysis to intact mass MAM is now available. In this technical note, the use of SCIEX OS Software 1.7 to perform an intact MAM analysis is demonstrated, highlighting a high throughput analysis of intact data as well as the capability to monitor and track quality attributes from different lots in a compliant environment.

Key features of the MAM Solution in SCIEX OS Software

- Complete and compliant software solution for intact MAM
 workflows with high resolution mass spectrometry
- Powerful product attribute definition, tracking, and quantitation with flexible custom calculations for attributelevel assessment based on specific user needs
- Reconstruction level quantification for high specificity analysis and comparison between raw and reconstructed data for rapid investigation of similarities and differences in samples



Methods

Sample preparation: Adalimumab antibody samples were diluted to a concentration of 0.1 mg/mL using deionized water for intact mass analysis.

Chromatography: Separation was accomplished using an ExionLC[™] System fitted with an Agilent PLRP-S column (2.1 mm×50 mm, 300 Å, 5 µm) at 80°C using the gradient shown in Table 1. Mobile phase A was 0.1% formic acid in water and mobile phase B was 0.1% formic acid in acetonitrile.

Table 1. LC conditions for intact mass analysis.

Time [min]	%A	%B	Flow Rate [ml/min]
Initial	85	15	0.5
5.0	85	15	0.5
9.0	5	95	0.5
11.4	5	95	0.5
11.5	85	15	0.5
15.0	85	15	0.5

Mass spectrometry: A SCIEX X500B QTOF System with a Turbo V[™] Ion Source fitted with a Twin Sprayer ESI Probe was used for data acquisition. MS instrument conditions are listed in Table 2.

Data Processing: Data were processed using the Analytics tool in SCIEX OS Software 1.7.

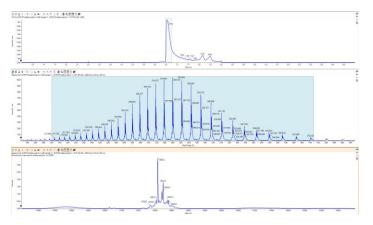


Figure 2. Reconstruction of intact mass analysis in SCIEX OS Software 1.7. (Top) Total ion chromatogram shows a single major peak, the TOF-MS raw spectra (middle) is extracted from the apex of that peak. Reconstruction of the TOF-MS raw spectra to a zero charge state (bottom).

Table 2. MS Parameters.

Parameter	Setting	
Scan Mode	Positive	
Gas 1	60 psi	
Gas 2	60 psi	
Curtain Gas	30 psi	
Temperature	550°C	
Ion Spray Voltage	5500 V	
Time Bins to Sum	80	
Accumulation Time	0.5 sec	
TOF Start Mass	m/z 400	
TOF Stop Mass	m/z 4000	
Declustering Potential	250 V	
Collision Energy	10	

Attribute Definition

Data was acquired using SCIEX OS Software with a SCIEX X500B QTOF System. Acquired data was processed using the built in reconstruction algorithm without the need for definition of the target sequence (Figure 2). For studies in which target sequences may be refined or where the scientific question relates only to PTMs which are easily identified using mass shifts, such as glycosylation, this ability streamlines data analysis.

From the data, targeted attributes are easily defined within SCIEX OS Software 1.7 as shown in Figure 3. The expected molecular weight, *m*/*z* range, retention time (RT) and reconstruction range are entered based on the study. If the some relevant information is not known when developing the assay, such as RT and expected molecular weight, these may also be defined during integration by selecting peaks from chromatographic and reconstructed spectra.



Integration parameters for individual components can be adjusted to achieve accurate quantitation in SCIEX OS Software 1.7, providing the flexibility to refine processing parameters on a component by component level (Figure 4). Using the advanced reconstruction parameters, the user can define the number of iterations, S/N threshold, step mass size, and mass ranges for the assay.

Within each attribute group, the attribute level can be calculated using flexible custom calculations. Figure 5 and Figure 6 show examples of percentage calculation for glycoform distribution. Figure 5 represents the equation defined to sum the peak areas of all targeted glycoforms, while Figure 6 shows the percentage calculation based on the summed data. After processing, the calculated values are displayed in a results table as shown in Figure 1. Within minutes the results are generated and available for review. There is no practical limit to the number of attributes that can be defined or monitored as part of an assay, highlighting that SCIEX OS Software 1.7 has the flexibility to monitor a large number of attributes simultaneously.

Vorkflow	Select	or verif	y the ana	lyte and interna	l standard r	names and masses.						
Components •										Import	✓ Export	Options
ntegration	Row	IS	Group	Name	Expected MW (Da)	m/z Range for XIC (Da)	Retention Time (min)	Reconstruction Start Mass (Da)	Reconstruction Stop Mass (Da)	IS Name	Experiment Index	
ibrary Search	•		2Lysloss	G0F/Man5	147857.18	400 - 4000	6.54	145000.00	155000.00		1 +TOF MS (400 - 4000)	
	2		2Lysloss	G0F-GlcNAc/G0F	147877.00	400 - 4000	6.54	145000.00	155000.00		1 +TOF MS (400 - 4000)	
alculated Columns	3		2Lysloss	G0F-GlcNAc/G1F	148031.54	400 - 4000	6.54	145000.00	155000.00		1 +TOF MS (400 - 4000)	
	4		2Lysloss	G0F/G0F	148082.15	400 - 4000	6.54	145000.00	155000.00		1 +TOF MS (400 - 4000)	
lagging Rules	-		2Lysloss	G0F/G1F	148244.45	400 - 4000	6.54	145000.00	155000.00		1 +TOF MS (400 - 4000)	
			2Lvsloss	G1F/G1F	148405.51	400 - 4000	6.54	145000.00	155000.00		1 +TOF MS (400 - 4000)	
dvanced												

Figure 3. Attribute definition for intact mass analysis in SCIEX OS Software.

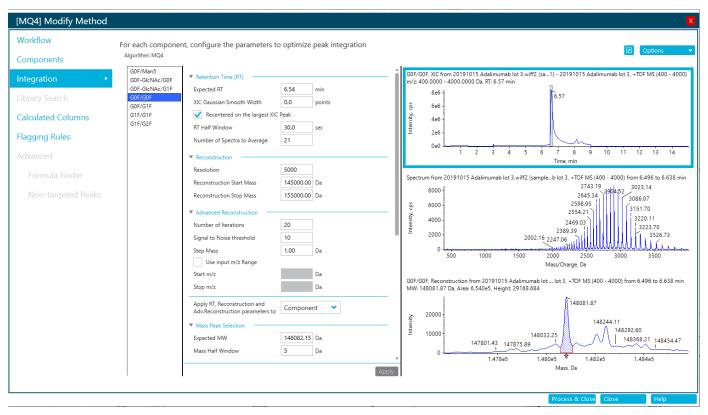


Figure 4. Integration parameter definitions in SCIEX OS Software.



Use the calculator to create a new formula

Formula name SumAi

= GETGROUP([Area];1)+GETGROUP([Area];2)+GETGROUP([Area];3)+

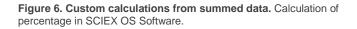


Figure 5. Custom calculations within attribute group. Calculation formula showing the summing peak areas from different attributes within the same attribute group.

For each attribute defined in an assay, the acceptance criteria for that attribute can also be defined. Each attribute acceptance level is defined independently providing flexibility for specific assays. To highlight outliers, flagging criteria may be set based on a percentage variation from a defined value or over a range of values. The pass/fail range for each attribute can be aggregated and used to determine the overall pass/fail status for a corresponding attribute, allowing users to screen values that don't meet the necessary criteria. For example, in the presented assay the acceptance range of GOF was set to a range of 37-45% with results falling outside of this range being flagged (Figure 7).

Attribute Quantification

Sample batches can be submitted for processing in SCIEX OS Software. During processing, the targeted attributes are quantified and tracked across each submitted sample. Sample differences related to the defined attributes are easily identified. By design, SCIEX OS Software can process batches of two or greater files simultaneously to enable direct sample comparison. For each sample and study, a summary table is generated (Figure 1). The summary table provides an overview of the calculated attribute levels and a pass/fail indication. The results may be viewed in totality or for each specific attribute defined among the samples. Failed attributes are highlighted in red, as demonstrated in Figure 7 and the results can be easily filtered to focus on only those responses which do not meet the defined acceptance criteria. Use the calculator to create a new formula. Formula name Percentage = [Area]/[SumArea]*100 COUNT MAX STDEV Clear r
r
SUM MIN MEDIAN (
Slope
Intercept
MEAN ABS MAD
)
Underscoefficient
Linear coefficient
Linear coefficient
V Columns
V Columns



Attributes can be examined directly by viewing the underlying raw and reconstructed data used for each calculation by selected entries in the table generated in SCIEX OS Software, which allows independent data validation within the same software interface. This same table provides direct access to extracted ion chromatograms, raw MS spectra, and reconstructed spectra for the selected component, which enables users to perform attribute monitoring, data investigation, and assay refinement seamlessly within the same workspace. The optimized parameters can be applied to the entire assay within results table interface or to specific attributes or responses. Finally, a metric plot can be generated for the results as a visualization tool, so the review of attribute response across different samples is expedited.

Conclusions

The SCIEX OS Software 1.7 provides a breakthrough in intact MAM analysis by providing a streamlined and compliant software package, from data acquisition through data analysis. The entire intact mass MAM solution is provided including survey analysis, attribute definition, custom calculations, and method optimization. The ability of SCIEX OS Software 1.7 to offer advanced integration for individual components enables accurate quantitation, which is essential for MAM assays. The full compliance feature set offered by SCIEX OS Software provides the potential to implement intact mass MAM in regulated environments. SCIEX OS Software provides a superior MAM solution which can fulfill the needs in discovery, development, and quality control laboratories.



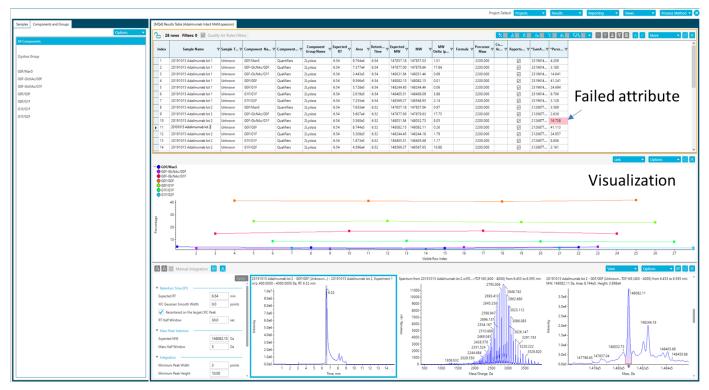


Figure 7. Attribute summary. Attributes are summarized in tables with each entry linking to underlying XIC, raw, and reconstructed data. The trend of each attribute is plotted as shown in the middle panel to expedite data review.

References

 Rogers RS et al. (2018). A View on the Importance of "Multi-Attribute Method" for Measuring Purity of Biopharmaceuticals and Improving Overall Control Strategy. <u>The AAPS Journal</u>, 20, Article 7.

The SCIEX clinical diagnostic portfolio is For In Vitro Diagnostic Use. Rx Only. Product(s) not available in all countries. For information on availability, please contact your local sales representative or refer to https://sciex.com/diagnostics. All other products are For Research Use Only. Not for use in Diagnostic Procedures.

Trademarks and/or registered trademarks mentioned herein, including associated logos, are the property of AB Sciex Pte. Ltd. or their respective owners in the United States and/or certain other countries.

© 2020 DH Tech. Dev. Pte. Ltd. RUO-MKT-02-11314-A. AB SCIEX™ is being used under license.



Headquarters 500 Old Connecticut Path | Framingham, MA 01701 USA Phone 508-383-7700 sciex.com International Sales For our office locations please call the division headquarters or refer to our website at sciex.com/offices